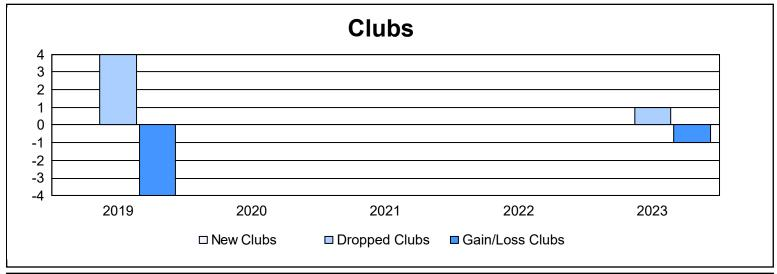
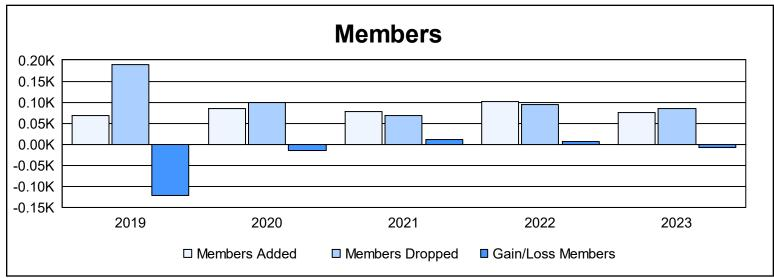
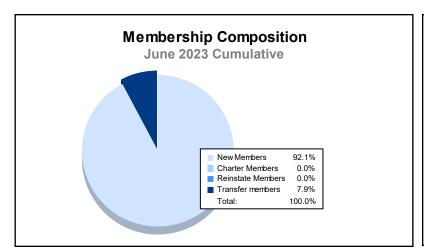
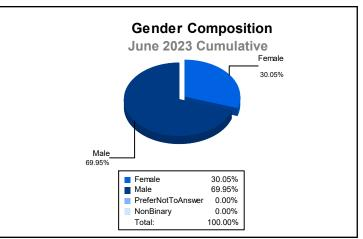
District 14 N As of June 2023 Cumulative

Year	New Clubs	Dropped Clubs	Gain/ Loss Clubs	New Members	Charter Members	Reinstate Members	Transfer Members	Total Member Added	Total Members Dropped	Gain/ Loss Members
2018-2019	0	4	-4	56	0	3	8	67	189	-122
2019-2020	0	0	0	63	0	4	18	85	99	-14
2020-2021	0	0	0	71	0	2	5	78	68	10
2021-2022	0	0	0	100	0	0	2	102	95	7
2022-2023	0	1	-1	70	0	0	6	76	84	-8
Average	0	1	-1	72	0	2	8	82	107	-25









MBR0065 Page 2 of 2 1/12/2024 9:42:24AM